

Wireless Analog Steel Case Clocks Electric

FEATURES

- 3 Year Warranty
- Wireless time synchronization
- Ultra-sensitive UHF receiver for facility-wide reception
- Automatic Daylight Saving Time adjustment
- Durable steel case
- Surface clocks include a security bracket
- Up to one hour of continued operation during power outages



Clock hour & minute hands	Black		
Clock second hand	Red		
Power	120/240vac or 24vac, 50/60 Hz		
Remote Receiver	Option for rooms shielded from radio frequencies, such as hospital X-ray rooms.		
	This option uses common RJ11 jacks to terminate both ends of the included 50 foot cable separating the receiver unit from the clock.		
Input Voltage Range	120vac/240vac (10v to 240v)		
	24vac (15v to 30v)		
Current draw	5mA (120vac)		
	3mA (240vac)		
	>80mA (24vac)		
Plug	120vac/240vac - 10A 125v 2 prong polarized plug, 6 ft. cord		
	24vac - 4 position Molex® connector		
Rear panel indicator	Red LED indicates receiver is synchronizing to master time		
	Green LED indicates power applied		
Receiver sensitivity	10uV per meter		
Antenna type	External		
Time to synchronize	Initial sync time is 5-10 minutes		
Time accuracy	±1 second to SiteSync IQ® Master Clock		
Reset button	Press for 5 seconds to force time sync		
Operating temperature	41°F to 131°F		
Storage temperature	41°F to 131°F		
Relative humidity	0% - 95% Non-condensing		









ORDERING INFORMATION

Part # SQ44BHAD904 SQ45BHAD?04	Description 10" Round, surface mount, 120/240vac 10" Round, flush mount, 120/240vac	Part # SQ44BHBD904 SQ45BHBD?04	Description 10" Round, surface mount, 24vac 10" Round, flush mount, 24vac
SQ54BHAD904	12" Round, surface mount, 120/240vac	SQ54BHBD904	12" Round, surface mount, 24vac
SQ55BHAD?04	12" Round, flush mount, 120/240vac	SQ55BHBD?04	12" Round, flush mount, 24vac
SQ57BGAD904	12" Square, surface mount, 120/240vac	SQ57BGBD904	12" Square, surface mount, 24vac
SQ58BGAD?04	12" Square, flush mount, 120/240vac	SQ58BGBD?04	12" Square, flush mount, 24vac
SQ53BHAD204	12" Round, double dial, wall mount, 120/240vac	SQ53BHBD204	12" Round, double dial, wall mount, 24vac
SQ52BHAD204	12" Round, double dial, ceiling mount, 120/240vac	SQ52BHBD204	12" Round, double dial, ceiling mount, 24vac
SQ64BGAD904	15" Round, surface mount, 120/240vac	SQ64BGBD904	15" Round, surface mount, 24vac
SQ65BGAD?04	15" Round, flush mount, 120/240vac	SQ65BGBD?04	15" Round, flush mount, 24vac
SQ63BGAD204	15" Round, double dial wall mount, 120/240vac	SQ63BGBD204	15" Round, double dial, wall mount, 24vac
SQ62BGAD204	15" Round, double dial ceiling mount, 120/240vac	SQ62BGBD204	15" Round, double dial, ceiling mount, 24vac

Other dial styles available. Change the 04 in the part number to change the dial style.

Note: Personalized dial option available. Add L to the end of the part number. Contact us for details.

Note: Replace the BH in the part # with GH for gray bezel finish or WG for white. See color swatches.

Note: For polymer lens on 10" and 12" round clocks, replace the BH in the part # with the 2 letter code for the bezel finish. Additional cost. BG=Black Sand with polymer lens. GG=Steel Gray with polymer lens.

Note: If flush mounting in an existing backbox, change the ? in the Part # to specify correct hanger type from the key: 1=National Time 5=Simplex®, Dukane, Lathem 6=Cincinnati, Edwards, Faraday, Honeywell 8=Standard™ Electric

Steel

surface mount

В+

Note: Add L to the end of the Part # for personalized dial option Add RT to the end of Part # for the 25' remote receiver option Add RF to the end of Part # for the 50' remote receiver option Add Y to the end of the Part # for special frequency. Add X to the end of the Part # for special options. Contact Customer Service for details: 800-328-8996.

Note: These clocks are intended for use with a SiteSync IQ Wireless Clock System.

Steel

flush mount

Bezel Finishes



Black Sand=BH/BG

(12" only)

White=WG (12" & 15" only)

OUTSIDE DIMENSIONS

ROUND "A":

111/4" for 10" clocks 131/4" for 12"clocks

161/4" for 15" clocks

"B" Surface:

21/4" for all clocks

"B" Flush:

15/8" for all clocks

"B" Double dial:


143/8" for 12" clocks 171/8" for 12" clocks

"C" Double dial:

8" for 12" & 15" clocks

Steel Gray=GH

Wall mount round steel Ceiling mount round steel double dial double dial



Steel double

OUTSIDE DIMENSIONS

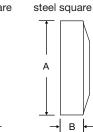
12" SQUARE

"A" 12%"

"B" Surface: 31/8" "B" Flush: 1%"

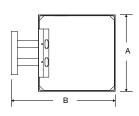
"B" Double dial: 171/8" "C" Double dial: 6%"

Flush mount steel square

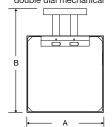


Surface mount

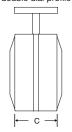
Wall mount steel square double dial mechanical



Ceiling mount steel square double dial mechanical



Steel square double dial profile



At American Time, we continually strive to improve our products to meet our customers' needs and to provide the best possible value. The above specifications are believed to be correct, are subject to change without notice and may otherwise vary from the above. Please call if you need verification of any specifications or the suitability of a particular product for a particular application. @ American Time